GETRAG Transmission Notes

The 5-Speed GETRAG transmission offers higher-speed performance (with superior highway gas mileage) from your Opel.

The GETRAG is imported in batches, so they are offered on a first-come first-serve basis (to clients who have placed a reservation).

Options include good used, or "rebuilt" condition GETRAGS (offered as part #8038, #8038R or the #8073 with conversion kit).

GETRAG Service Parts

Opel GT Source offers maintenance parts for the GETRAG. These can be viewed individually on the Opel GT Source website.

Rear Seal, 5 speed Getrag
Front Seal, 5 speed Getrag
Shifter Pivot, 5 speed Getrag
Seal, 5 Speed Shifter Shaft

8076 GETRAG 5 Speed Reverse Light Switch

GETRAG Installation Parts

Opel GT Source also offers a number of parts required for installation of a GETRAG into a classic Opel GT (or Manta). These can be viewed individually on the Opel GT Source website.

7011 U-Joint Lock Plates

8014/5 Speedometer Cable, Opel GT w/ Getrag 5 Speed

8020 GT Shift Boot

8028 Speedometer Cable Right-Angle Adaptor

8047-5 Black Plastic 5 speed shifter knob

8047M5 Metal Shift Knob, 5-Speed

8048 Getrag 5 Speed Mount, aftermarket "stiffer" style
 8054 Driveshaft for Getrag 5 speed, GT w/ spring
 8055 Driveshaft for Getrag 5 speed, Manta/ 1900.
 8059 Thrust Spring, for 5 speed driveshaft

8068 5 Speed dust shield to bellhousing

8079 Synthetic Gear Oil

conversion 5speed conversion kit for 4 speed, Opel GT 5spbrkt 5 speed support brackets to block, pair (used)

5link Shifter + Linkage kit

5splink Modification to 5 speed linkage for GT 5spmnt Modified Transmission mount bracket

GETRAG Adaptations

Installation of a GETRAG also requires some hardware alterations.

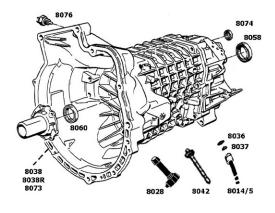
For the manual transmission GT, this includes adaptations of some transmission related hardware (*illustrated on next page*).

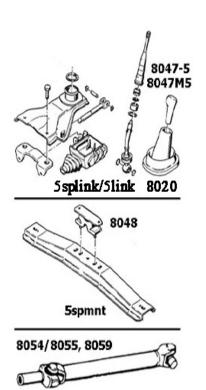
Early model 1968 to 1970 GT's originally equipped with a manual transmission also require a "later" W=1062 gradient speedometer.

For Manta/Ascona, a custom trans cross-member bracket is required.

All automatic transmission Opels also require a set of clutch parts, including firewall hardware, pedals, cable, flywheel, and a clutch set. (A/T driveshafts can also be re-sized to fit the GETRAG).







GETRAG parts and transmissions are subject to availability. Back orders are suggested

Internet: www.OpelGTSource.com Order Line: 800-673-5487 Email: opelgts@opelgtsource.com

GETRAG Transmission Notes

The GETRAG 240 transmission was originally installed in European Opels of the 1980's.

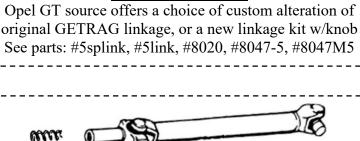
(It also shares internal parts with BMW 3-series GETRAG models from 1977 to 1983)

Installation of a GETRAG transmission into a classic Opel requires a few part adaptations and hardware alterations.

Some are shown on a layout here.

Lubricant & Seals

Opel GT Source offers case seals and lubricant See Parts: #8058, #8060, #8074, #8079



Shifter and Linkage

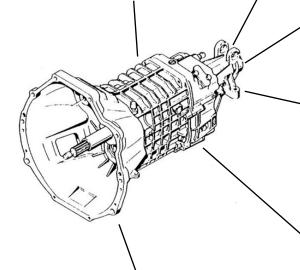
Driveshaft and Thrust Spring

Opel GT source offers a choice of custom alteration of original Opel A/T driveshafts, or a new driveshaft See parts: #8054, #8055, #8059, #7011



Transmission Bracket and Mount

Opel GT source offers a GETRAG transmission mount (bracket requires drilling of 2 holes & remount at auto trans underbody holes). See parts: #8048, 5spmnt Note: Manta install requires additional adaptation



Additional Hardware*

Clutch Arm Boot
Reverse Switch
Dust Shield
Side Brackets
Clutch Spring Extension (3")
Larger Flywheel & Clutch (optional)
See Parts: #8021, #8068,
#5spbrkt, #8076, #8080, #8081

*May require modifications





Speedometer Drive Gear, Cable, Adaptor, Seals

Opel GT Source offers a speedometer drive gear, as well as an adaptor and speedometer cable. These work with a W=1062 gradient speedometer (originally installed on 1971-73 and auto trans GT's). See parts: #8042, #8028, #8014/5, #8036, #8037

Internet: www.OpelGTSource.com Order Line: 800-673-5487 Email: opelgts@opelgtsource.com